

LIL



2014 HORIZON PC 60

LOA: 60' (18.29m) 24' 6" (7.47m) Beam: Min Draft: 4' 6" (1.37m) Max Draft: 5' 2" (1.57m) Speed:

Cruising 18 Knots

Max 22 Knots

VAT Paid:

Build/Model Year: 2014 / 2014 Builder: **HORIZON** Catamaran Cruiser Type:

Price: \$ 1,950,000.00

Fort Lauderdale, Florida United States Location:

Generated On 3/21/2023 2:56 PM by Richard Ford

Proud Member of WATCO

Additional Specifications For LIL:

LOA: 60' (18.29m) Delivery/Model Beam: 24' 6" (7.47m) Year:

Min Draft: 4' 6" (1.37m)

Max Draft: 5' 2" (1.57m)

Hull Material: Fiberglass

Year Built: 2014

Builder: HORIZON

Model: PC 60

Tonnage: Type:

1000 Gal

Speed:

Price:

Fuel Capacity:

Cruising 18 Knots

Top: Enclosed Pilothouse

715 HP, Twin, Inboard, Diesel,

Max 22 Knots Caterpillar, C-12, 2800hrs /

2014

Catamaran Cruiser

2800hrs

Water Capacity: 270 Gal Staterooms: 4
Holding Tank: 60 Gal Heads: 4

Flag: USA

Location: Fort Lauderdale Florida Classifications:

Location: Fort Lauderdale, Florida United States MCA: ISM:

Price on Application

Generated On 3/21/2023 2:56 PM by Richard Ford

Proud Member of WATCO

OVERVIEW

"Lil" is PC60 Enclosed bridge in turnkey condition which is a rare find in todays market. This layout is perfect for longterm cruising or would make a fantastic live aboard opportunity. She features an exquisite light wood interior with custom laquered spray finishes. Her generous 24'6" beam produces a luxury cruising platform and with her Horizon Yachts build integrity, makes her the benchmark of this market segment. The expansive salon layout and integrated galley make this layout prime for entertaining and long range cruising. The custom curved internal staircase to the sky lounge is not only functional but beautifully engineered. "Lil" features an on deck master stateroom with expansive 180 degree views forward. Additionally there are 2 guest staterooms and a dedicated crew quarters. The aft deck rivals that of a 100' monohull with custom dining table, bosun's storage locker, aft and side boarding gates.

She features full walk around decks and huge walk in anchor hold forward with expansive storage area. Mechanically, she is powered by Caterpillars C12 diesel engines in independent engine rooms, Cummins/Onan generator, and inverter system. Electronically, she features a full compliment of Garmin electronics, camera system, Direct TV system, and upgrade AV system.

MAIN STRUCTURE

One-piece hull lamination, longitudinal stringers and keel to protect propellers and rudders

Solid fiberglass below waterline

High-density Divinycell or equivalent foam cored construction above water line

Entire hull structure constructed under high vacuum pressure utilizing the patented SCRIMP process for higher strength and reduced weight

High-density Divinycell or equivalent foam cored deck and superstructure.

Entire deck and superstructure constructed under high vacuum pressure utilizing the patented SCRIMP process for higher strength and reduced weight.

White gelcoat finish for hull above water line, exterior decks and furniture

International® 3 ply anti-fouling bottom paint, and 5 plies anti-osmosis primer treatment.

PropSpeed metal paint for underwater appendages

Horizon Yachts style liners and modules with light weight cored wood cabinetry

Generated On 3/21/2023 2:56 PM by Richard Ford

Proud Member of WATCO

HULL AND DECK

Gunwale with external rub rail

Fiberglass cap rail

Mooring cleats, with hawse pipes in gunwale

Locker for 24V anchor windlass with foot switches

Anchor controls at anchor locker and fly bridge

Roller and stainless chain stopper for anchor

Stainless steel safety rails

Stainless steel flag pole on bow rail

Deck hatch for access to anchor and chain rode

Fresh water at chain anchor

Two bow storage lockers with access through flush deck hatches

Large deck storage hatch

Opening portlights

Two hull side frameless and flush mounted windows. Oval tinted and tempered glass 2 x Deck hatches with blinds & screens

Stainless steel framed salon door with 8' opening

2 x side boarding door.

Non-skid deck

After deck engine control station on both the port and starboard side.

Self draining aft deck

FRP Curved seat with cushions

Large solid wood cockpit table

Two large curved steps down to large dive/swim platforms

Manual swim ladder (1)

Cockpit lockers for storage

Cockpit down lights

Courtesy lights

Hot and cold fresh water shower recessed into aft coaming

Fresh water deck wash

Comfortable curved stairway with teak treads up to flybridge from aft deck

Recessed fuel and water inlets

Pressure washer in Bosun's locker

FLYBRIDGE

Non-skid flybridge cambered deck with ample drainage Custom enclosed Skylounge with interior staircase Custom hard wood fly bridge flooring

Navigation lights

Ample locker space for storage

Wet bar with sink, hot and cold water, fridge / icemaker

Indirect lighting under bar counter

Ample storage lockers

U-shape leather seating configuration with Hi-Lo table and (2) bar stools Helm station with custom wood wheel Black leather Lebroc helm chairs (3)

Instrument consul with engine controls, chart plotters instrument monitors and panels, fuel tank monitoring system

Windlass remote control

Controls for spot light and ship's upgraded Kahlenberg horn system

Bilge pump monitors and controls

5" Compass

Comfortable stairs for access to aft deck with stainless handrails

Hard top with lights

Hardtop reinforced for instruments to be mounted on top

1000# Steelhead Hydraulic crane for tender on flybridge

Magma removable BBQ grill with undercounted storage feature

Custom removable aft deck fiberglass seating configuration with cushion and table

In 2020 the aft bridge deck was extended to overhang the lower lounge seating area including new stanchions and lighting (\$20,000)

Generated On 3/21/2023 2:56 PM by Richard Ford

Proud Member of WATCO

LIL

Page 4 of 33

PROPULSION AND STEERING SYSTEM

Twin CAT C12A 715HP engines (2800 hours on mains, 370 hours SMOH on starboard engine, Documented by /Gregory Poole summer of 2021)

Dual Racor filters in each engine room

Stainless shafts with 4 blade propellers

Bronze P bracket

Shaft and rudder packing glands with maintenance free Tides seals Stainless rudder with zinc plates

Power Steering system

Side Power Bow Thruster

HI-Drive steering system

Electronics

(2) Garmin Multifunction touchscreen GPS, chart plotter, fish finder, radar units (2) Garmin Speed/depth/wind

Garmin Autopilot

Garmin VHF 200 and handheld

Caterpillar display monitors

Sidepower bow thruster control

Backup spotlight

FLIR camera

Bennett trim tab control and monitor

Video input monitor

Comprehensive camera system with dedicated monitor Quick windlass control with chain counter

Kahlenberg ship's horn

Battery monitor

ENGINE ROOM(S)

Sound and heat insulated compartments

Ventilation system with moisture eliminators

21.5Kw(60Hz) Onan generator with sound shield and air water separator (2432 hours) Engine access through deck hatches in cockpit floor

DC Lights

Automatic fire extinguishers

Outlets

High water bilge pumps with alarms

Oil change pump system for engines and generator

UTILITY ROOM

Portable fire extinguishers Fuel transfer pumps

Chilled water air conditioning compressors and circulation pump

AC and DC distribution panels High volume AC fresh water pump Electrical outlets and lights

Generated On 3/21/2023 2:56 PM by Richard Ford

Proud Member of WATCO

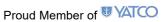
ELECTRICAL SYSTEM

110V or 220V electrical supply from generator/ shore power TV / Telephone dock inlets Shore power connector
Selector switch for AC power supply
Color-coded wiring for easy identification
Premium DC distribution board with switches, voltmeter and amp meter

Remote panel for generator Ships Batteries Premium AC panel with switches 110/ 220VAC, 100 amp shore power on reel

Navigation light selection panel
Fresh, black water & diesel tank gauges
Engine start batteries
Charger / Inverter 4000W(1)
Vimar switches for lighting switches and receptacles
Outlets in Salon / bar / galley / cabins /fly-bridge / aft deck / engine room

Generated On 3/21/2023 2:56 PM by Richard Ford



PLUMBING SYSTEM

Tecma Electric fresh water flush toilets

Washer and separate dryer including laundry cabinets and iron board

40 Gal holding tanks (2), Y valve for automatic discharge or dock side pump out Water and black tank integral to hull

Color coded piping for easy identification

High water bilge alarm

6x electric 24V bilge pumps

Marine grade lines for fresh water system

Fresh water tank monitoring system

110V water heater x (2)

INTERIOR LAYOUT- SALON

Custom hardwood flooring

Tempered safety glass windows

2 luxurious salon sofa's covered in leather or fabric

Soft furnishings including roman blinds and solid luxury custom cabinetry Custom headliner with recessed down lights

Window valance

Side tables with storage

Solid wood coffee table

Flat panel TV with surround sound, DVD and CD system

Interior Layout – 3 Cabin Owners Version plus twin crew cabin to aft/starboard

Master Stateroom

Carpeted flooring

Soft furnishings including blinds on all windows

Luxurious custom carpentry

King size walk around bed

Reading lights and cabin lights

Night stands with cupboard, light switches and outlets

Headliner with recessed down lights

Bedside settee

Large closets for linens / towels and clothes

180deg views through wrap around, tinted and tempered windows Sound insulted bulkheads

Hard mounted Flat panel TV

MASTER STATEROOM -EN SUITE BATHROOM

Vanity with stool and mirror with large oval window Blind over large window

Large twin basins, cabinets and mirrors

Luxury walk-in separate shower

Separate toilet with basin and cabinets

Large dressing area with full height closets - cedar lined

Steam shower with wet speaker in shower stall and TV on aft head wall

Generated On 3/21/2023 2:56 PM by Richard Ford

Proud Member of WATCO

INTERIOR LAYOUT-VIP CABIN

Queen size bed - semi walk around

Carpeted flooring

Soft furnishings including roman blind over large oval window Luxurious custom carpentry

Luxury mattress

Reading lights, cabin lights

Opening port lights in hull side

Night stands with cupboard, light switches and outlets

Vanity with mirror and stool

Closets cedar lined

Fabric headliner with recessed down lights

En-suite bathroom with walk-in shower, head and basin Opening port-lights for natural light and ventilation

22" Flat panel TV

INTERIOR LAYOUT-GUEST CABIN

Twin beds convertable to king.

Carpeted flooring

Soft furnishings including roman blind over port lights

Luxurious custom carpentry

Luxury mattress

Reading lights, cabin lights

Opening port lights in hull side

Night stand with drawers, light switches and outlets

Fabric headliner with recessed down lights

En-suite bathroom doubles as day head with walk-in shower, head and basin Opening port-lights for natural

light and ventilation

Galley

Solid surface counter tops and splash backs Custom luxury cabinetry

GE - 4 burner cook top - electric

GE - Microwave / Convection oven

GE - Dish washer

Sub Zero stainless steel refrigerator with twin freezer drawers & Icemaker

Cutlery & crockery drawers

Pot drawer & spice cupboard

Additional storage drawers and cupboards

Double stainless steel sink with garbage disposal

Under counter trash drawer

Luxurious custom carpentry that compliments the custom drop down hood system

Generated On 3/21/2023 2:56 PM by Richard Ford

Proud Member of WATCC

BAR

Built in Miele coffee machine Storage for drinks bottles and glasses

Storage cupboards Hammered bronze wet sink

Luxurious custom carpentry Ice maker

Generated On 3/21/2023 2:56 PM by Richard Ford

Proud Member of WATCO

PROFILE



PROFILE



PROFILE




PROFILE



PROFILE




AFT DECK



AFT DECK



AFT DECK



AFT DECK



SALON



SALON




GALLEY



GALLEY



GALLEY/STAIRCASE



GALLEY



SALON ENTRY



Generated On 3/21/2023 2:56 PM by Richard Ford

MASTER STATEROOM



MASTER STATEROOM




Generated On 3/21/2023 2:56 PM by Richard Ford

MASTER HEAD



MASTER HEAD




Generated On 3/21/2023 2:56 PM by Richard Ford

VIP STATEROOM



VIP STATEROOM



Generated On 3/21/2023 2:56 PM by Richard Ford

GUEST HEAD



GUEST HEAD




Generated On 3/21/2023 2:56 PM by Richard Ford

GUEST STATEROOM



GUEST HEAD



Generated On 3/21/2023 2:56 PM by Richard Ford

GUEST STATEROOM



ELECTRICAL PANEL



Generated On 3/21/2023 2:56 PM by Richard Ford

ELECTRICAL PANEL



BRIDGE DECK



Generated On 3/21/2023 2:56 PM by Richard Ford

BRIDGE DECK



BRIDGE DECK




SKY LOUNGE HEAD



HELM



HELM



HELM



HELM




SKY LOUNGE



Generated On 3/21/2023 2:56 PM by Richard Ford

SKY LOUNGE



FOREDECK



FOREDECK




MECHANICAL



MECHANICAL



MECHANICAL



Generated On 3/21/2023 2:56 PM by Richard Ford

MECHANICAL



MECHANICAL



Generated On 3/21/2023 2:56 PM by Richard Ford

MECHANICAL



PROFILE

